



### PREMIER CORNER SPACE AVAILABLE – Next to Trader Joe's on Upper Queen Anne!

#### 2,800 SF RETAIL FOR LEASE AT QUEEN ANNE TOWNE | 1900 QUEEN ANNE AVE NORTH, SEATTLE, WA

Incredible retail opportunity at the top of Queen Anne — Seattle's top boutique neighborhood! Join stellar co-tenants: Trader Joe's, Zeek's Pizza, Menchie's, Paper Source, Bartell's, Massage Envy and more... Customer enjoy parking in building. Excellent visibility on the corner of Howe and Queen Anne Avenue North.

AARON BENNETT 206.859.4500 aaronb@jshproperties.com ALEX VLASKI 425.505.2700 alexv@jshproperties.com

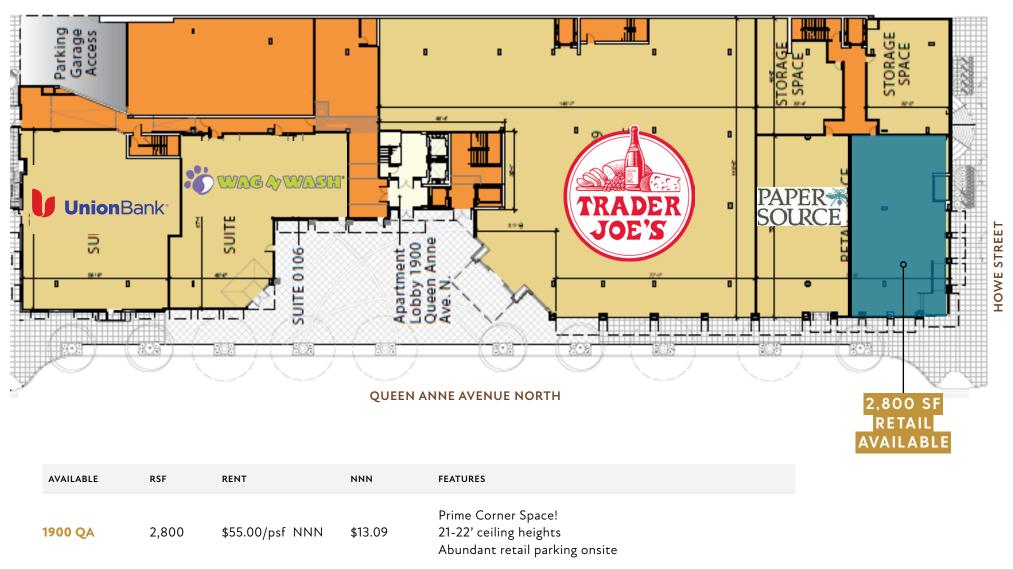




UNDER CONSTRUCTION Seven-Story Mixed-Use Building 324 Residential Units NEW 50,000 SF Safeway 1 4



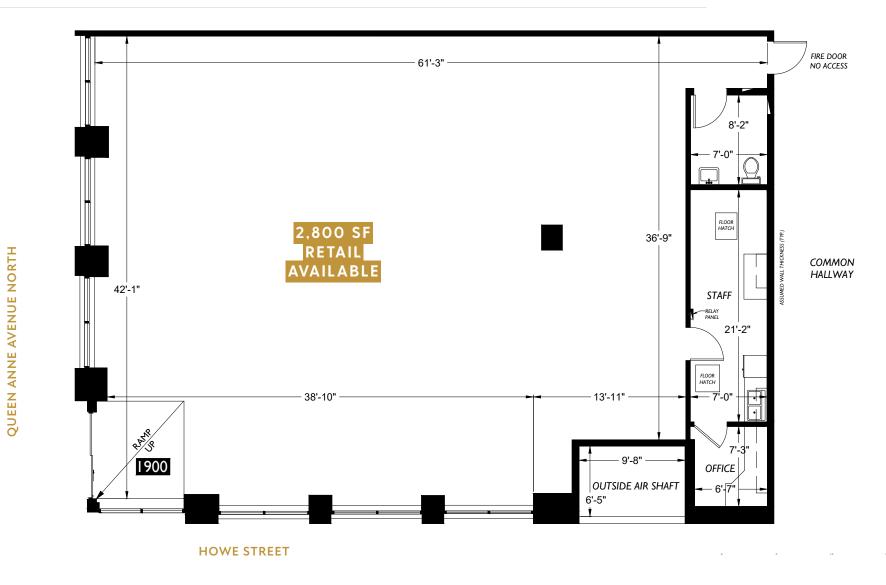
#### QUEEN ANNE TOWNE RETAIL | 1900 QUEEN ANNE AVE NORTH, SEATTLE, WA



ALLEY

#### QUEEN ANNE TOWNE RETAIL | 1900 QUEEN ANNE AVE NORTH, SEATTLE, WA

AVAILABLE	RSF	RENT	NNN	FEATURES
1900 QA	2,800	\$55.00/psf NNN	\$13.09	Prime Corner Space! 21-22' ceiling heights Abundant retail parking onsite



THE INFORMATION CONTAINED HEREIN HAS BEEN PROVIDED BY THE OWNER OF THE PROPERTY OR OTHER SOURCES WE DEEM RELIABLE. WE HAVE NO REASON TO DOUBT ITS ACCURACY, BUT WE DO NOT GUARANTEE IT. SITE PLAN NOT TO SCALE. SITE PLAN AND TENANTS SUBJECT TO CHANGE. ALL INFORMATION SHOULD BE VERIFIED PRIOR TO PURCHASE OR LEASE.

## Queen Anne Retail Core, a walker's paradise.



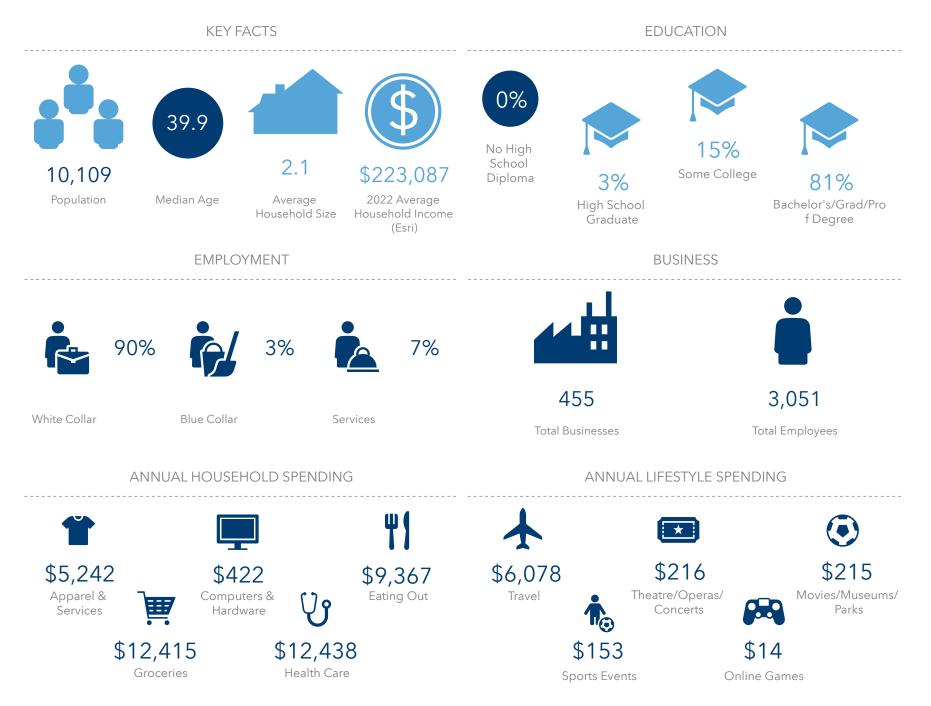


walkscore.com

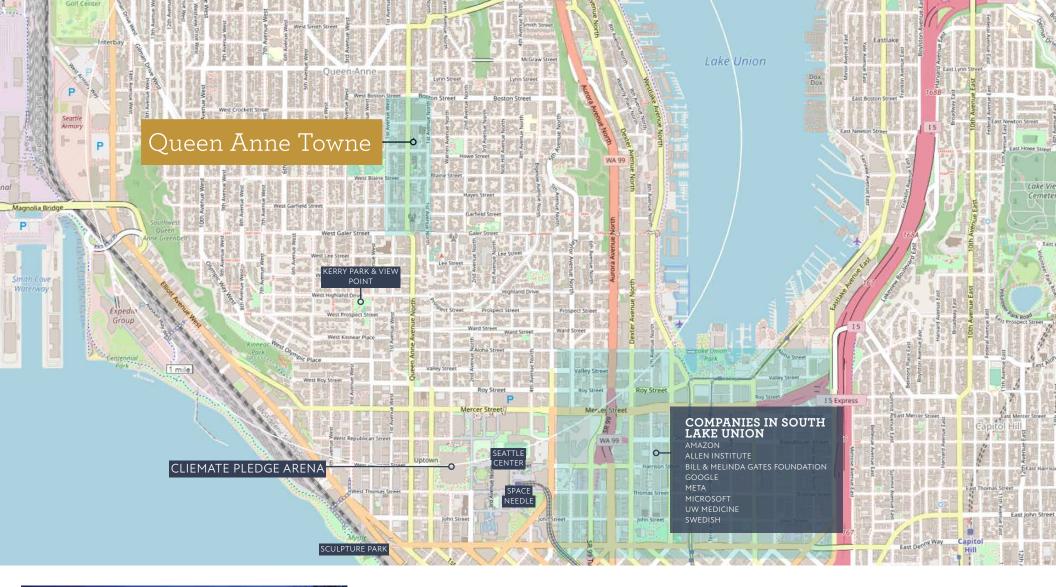


THE INFORMATION CONTAINED HEREIN HAS BEEN PROVIDED BY THE OWNER OF THE PROPERTY OR OTHER SOURCES WE DEEM RELIABLE. WE HAVE NO REASON TO DOUBT ITS ACCURACY, BUT WE DO NOT GUARANTEE IT. SITE PLAN NOT TO SCALE. SITE PLAN AND TENANTS SUBJECT TO CHANGE. ALL INFORMATION SHOULD BE VERIFIED PRIOR TO PURCHASE OR LEASE. QUEEN ANNE TOWNE RETAIL FOR LEASE | 6 | JSHPROPERTIES.COM

# Demographics .05 MILE RADIUS



THE INFORMATION CONTAINED HEREIN HAS BEEN PROVIDED BY THE OWNER OF THE PROPERTY OR OTHER SOURCES WE DEEM RELIABLE. WE HAVE NO REASON TO DOUBT ITS ACCURACY, BUT WE DO NOT GUARANTEE IT. SITE PLAN NOT TO SCALE. SITE PLAN AND TENANTS SUBJECT TO CHANGE. ALL INFORMATION SHOULD BE VERIFIED PRIOR TO PURCHASE OR LEASE. QUEEN ANNE TOWNE RETAIL FOR LEASE | 7 | JSHPROPERTIES.COM





#### The redeveloped Climate Pledge Arena:

- » Hosts The Kracken, professional hockey
- » Hosts the Seattle Storm and WNBA basketball
- » Provide a home for the NBA if a team returns to Seattle
- » Hosts top-tier arena concerts and family entertainment events
- » Seattle is home to one of the premier, historic live-entertainment venues in the world

2023 DEMOGRAPHICS	.05 MILE	1 MILE	3 MILE
Population	10,109	42,928	304,261
Daytime Population	8,532	44,397	498,217
Households	4,851	22,761	162,060
Avg. HH Income	\$223,087	\$190,689	\$168,567

THE INFORMATION CONTAINED HEREIN HAS BEEN PROVIDED BY THE OWNER OF THE PROPERTY OR OTHER SOURCES WE DEEM RELIABLE. WE HAVE NO REASON TO DOUBT ITS ACCURACY, BUT WE DO NOT GUARANTEE IT. SITE PLAN NOT TO SCALE. SITE PLAN AND TENANTS SUBJECT TO CHANGE. ALL INFORMATION SHOULD BE VERIFIED PRIOR TO PURCHASE OR LEASE.